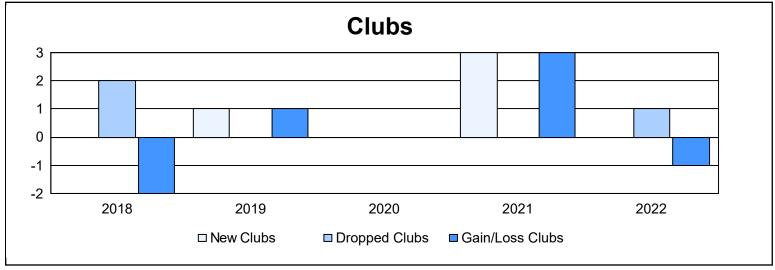
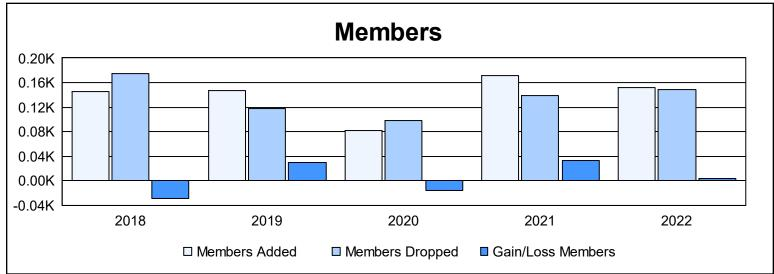
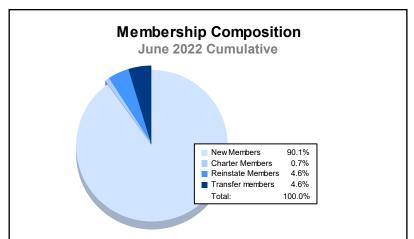
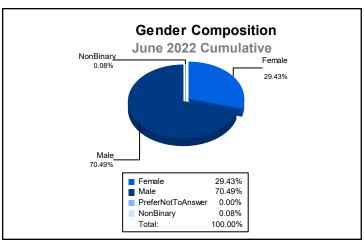
District 11 D2 As of June 2022 Cumulative

| Year | New Clubs | Dropped Clubs | Gain/ Loss Clubs | New Members | Charter Members | Reinstate Members | Transfer Members | Total Member Added | Total Members Dropped | Gain/ Loss Members |
|-----------|--------------|------------------|------------------------|----------------|--------------------|----------------------|---------------------|--------------------------|-----------------------------|--------------------------|
| 2017-2018 | 0 | 2 | -2 | 132 | 1 | 7 | 5 | 145 | 174 | -29 |
| 2018-2019 | 1 | 0 | 1 | 120 | 20 | 5 | 2 | 147 | 118 | 29 |
| 2019-2020 | 0 | 0 | 0 | 75 | 0 | 5 | 2 | 82 | 98 | -16 |
| 2020-2021 | 3 | 0 | 3 | 94 | 74 | 3 | 1 | 172 | 139 | 33 |
| 2021-2022 | 0 | 1 | -1 | 137 | 1 | 7 | 7 | 152 | 149 | 3 |
| Average | 1 | 1 | 0 | 112 | 19 | 5 | 3 | 140 | 136 | 4 |









MBR0065 Page 2 of 2 3/8/2023 9:26:27AM